

Security matters

Financial crime prevention: 'the human factor'

Terry Greer-King
Director, Cyber security, UK & Africa
February 2017



Actually Cyber Security is actually all about risk, risk to people and business..

- Risk: Likelihood that a threat will exploit a vulnerability and cause harm
- Vulnerability: A flaw or weakness that allows threat to succeed in causing harm
- Threat: A possible danger that might exploit a vulnerability to breach security and therefore cause possible harm
- Likelihood: A rough measure of how likely a particular vulnerability is to be uncovered and exploited
- Exploit: Something that takes advantage of a vulnerability to cause harm
- Impact: Extent of the resulting harm
- Options for Treating Risk:
 - Transfer
 - Avoid
 - Reduce
 - Accept



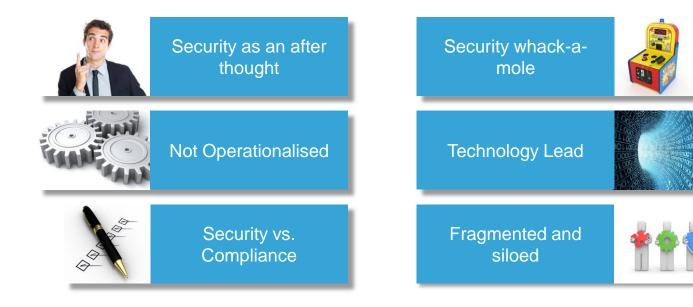


Understanding risk

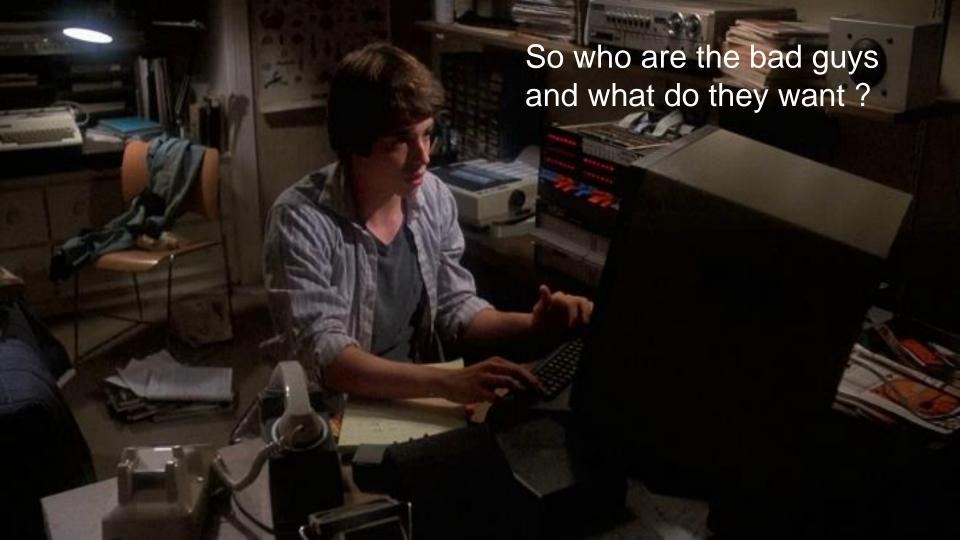
- What's the "Hazard" we are talking about Hazard is something that has potential to cause damage e.g. Confidential data stored in live computing environments, PCI related maybe
- What are the "Top events" that can emerge from the "Hazard" Moment when control is lost over the Hazard e.g. unauthorized access to the confidential data
- What leads to this Top event In other words "Threats" that will cause top event e.g. A Malware
- What are the potential consequences of this Results from the Top Event e.g. Exposure to sensitive data, Reputational
 damage, Legal or Regulatory Action
- Are there any controls/"barriers" in place already Barriers interrupt the scenario so that the threats do not result in a
 Loss of Control (the Top Event) or do not escalate into an actual impact (the consequences)
- Are there any potential vulnerabilities/ weaknesses from the controls themselves If the barrier fails e.g. For instance, a door that opens and closes automatically using an electrical mechanism might fail if there's a power failure; A solution for this might be a Backup Generator!
- Explore and complete the Risk state can the risks can be quantified?
- Close the Loop before moving to the next phase Have we covered everything?
- Move to the next phase We should have covered both Why and What by now. The potential next step is defining the "how"



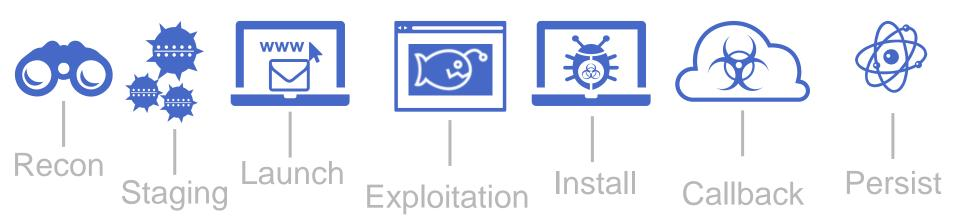
So where are we?



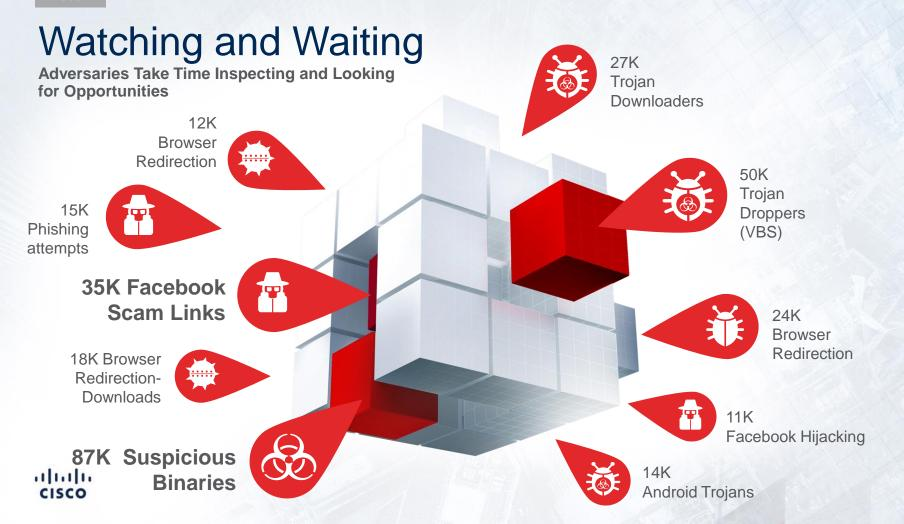




Different stages of an attack







Spam Comes Roaring Back

Email is Back in Vogue

5K

4.5K

4K

3.5K

3K

2.5K

2K

1.5K

1K

.5K

65% of email is spam

8%

of spam is malicious

Adware and Malvertising Shift Into High Gear



Adware

75%

of organizations investigated had adware infections

Malvertising

Using brokers (gates) to increase speed and agility

Switching quickly between servers without changing redirection

ShadowGate: a cost-effective campaign



Vulnerabilities on the Rise

Adversaries Find Space and Time on the Server Side.



Server (from 2332 to 3142)

▲ 34%



Client (from 2300 to 2106)

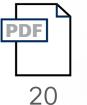




Network (from 501 to 396)

▼ 20%

Middleware Vulnerabilities







10



9 Compression





Losses After an Attack Are Real for Organizations



- Productivity loss through downtime
- Political
- Reduced pace of innovation



- Ransomware, \$24M 2015 \$1bn 2016
- Average cost of breach \$4m (IBM/Ponemon)
- Theft, each sensitive record \$158 (IBM/Ponemon)
- Reduced price M & A
- Market manipulation
- Fine, ICO, GDPR



Customers

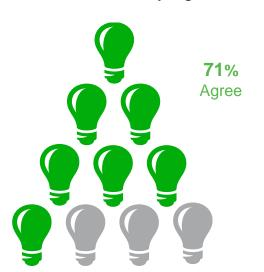
- Customer can move their business
- TalkTalk, 101,000



Lack of Cybersecurity Hinders Innovation in the Digital Era

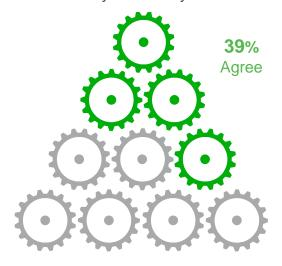


"Cybersecurity **risks and threats hinder innovation** in my organisation."





"My organisation halted a mission-critical initiative due to cybersecurity fears."



Innovations are moving forward, but probably at 70%-80% of what they otherwise could if there were better tools to deal with the dark cloud of cybersecurity threats.


Robert Simmons CFO



1014 respondents

Problem

Complexity: Are We Secure Yet?

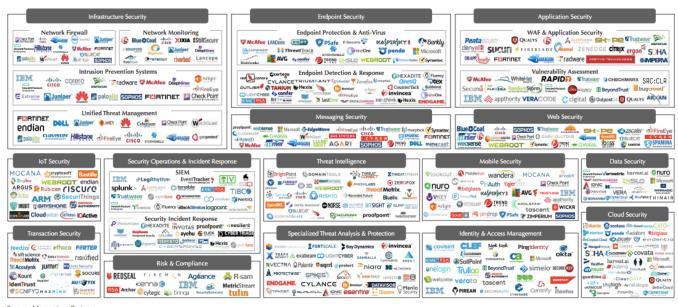








The product centric approach



Source: Momentum Partners.



Biggest Obstacles to Advancing Security

Business Constraints

35% Budget


25% Lack of Trained Personnel


28% Compatibility Issues

25% Certification Requirements

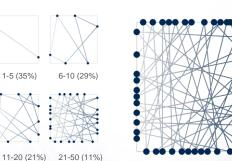
(Change from 2015) 11 111 11 CISCO


Complexity











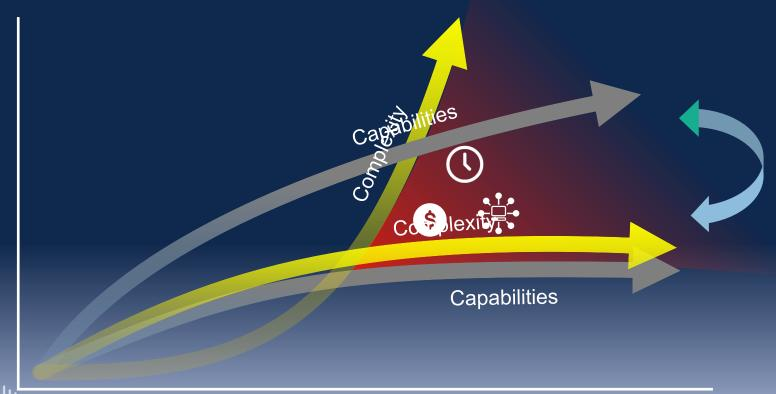
Over 50 (6%)



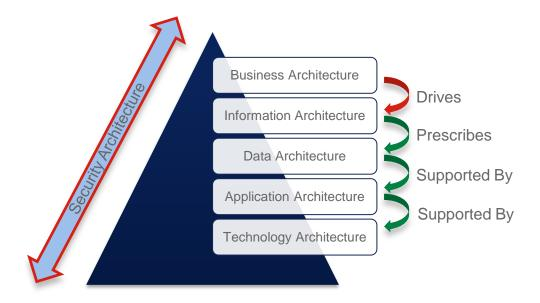
2016 (n=2,850)

of organizations use 6 to >50 security products

The Security i Effectives and Cap

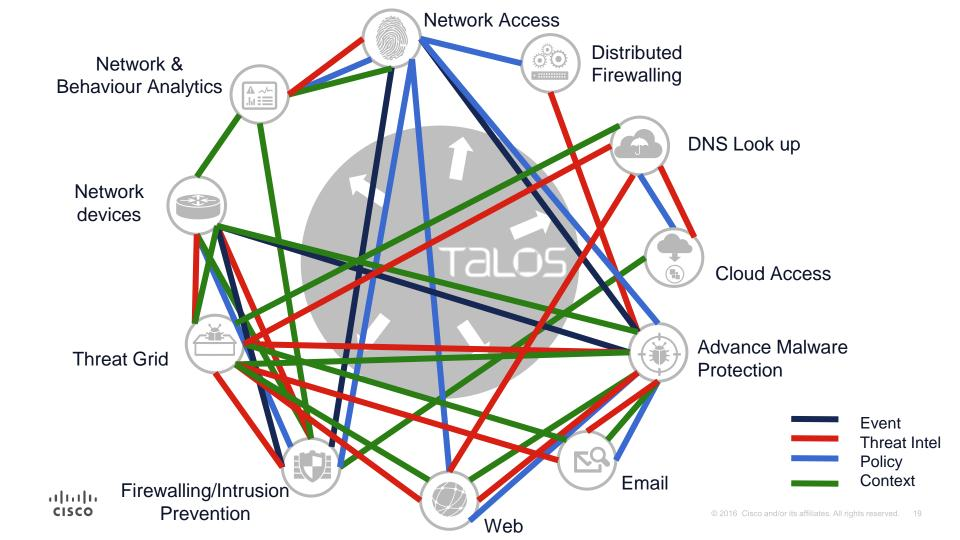


The Architectural Approach



- Integral Part of Enterprise Architecture
- Vital Element of IT Strategy that aligns to Business Goals
- Always Top Down
- Cuts Across horizontally
- An enabler for Business to meet its vision





Advanced Malware Protection

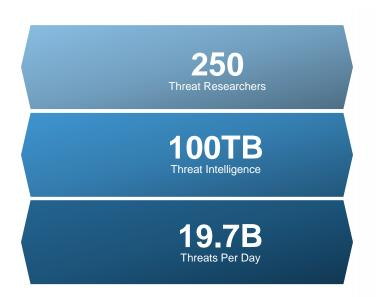
AMP Everywhere: See Once, Protect Everywhere






Talos provides the best threat intelligence capabilities

World-Class Threat Research

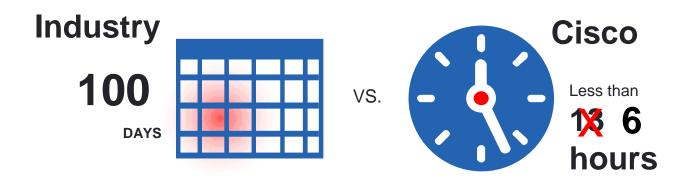






More Effective Against Sophisticated Attacks

Much Faster Than Most Organisations Discover Breaches



Source: Cisco Annual Security Report, 2016



For further information please contact:

Amy Lawrence: 020 88241309 - amlawren@cisco.com

or

Hanna Alderman: 020 88240669 - hasalter@cisco.com



